

Summary of fund objective

The Fund is actively managed. The Fund aims to achieve a real return in EUR (i.e. a return above inflation) over a market cycle. The Fund seeks to achieve its objective by gaining exposure to at least 50% of its total assets in inflation-linked bonds and other inflation-linked debt instruments, issued globally. For the full objectives and investment policy please consult the current prospectus.

Key facts







Lyndon Man London Managed fund since June 2017

Share class launch 06 November 2000

Original fund launch 1 06 November 2000

Legal status

Luxembourg SICAV with UCITS status

Share class currency

Share class type

Accumulation

Fund size

EUR 30.90 mn

Reference Benchmark

ICE BofA 1-10 Year Euro Inflation-Linked Government Total Return Index (EUR)

Bloomberg code

INVEBNE LX

ISIN code

LU0119749538

Settlement date

Trade Date + 3 Days

Morningstar Rating™

Invesco Real Return (EUR) Bond Fund

E-Acc Shares

31 March 2023

This marketing communication is directed at retail clients in the UK. Investors should read the legal documents prior to investing.

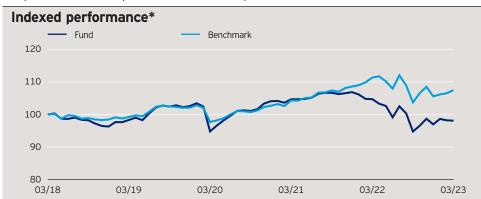
Investment risks

For complete information on risks, refer to the legal documents. The value of investments and any income will fluctuate (this may partly be the result of exchange rate fluctuations) and investors may not get back the full amount invested. Debt instruments are exposed to credit risk which is the ability of the borrower to repay the interest and capital on the redemption date. Changes in interest rates will result in fluctuations in the value of the fund. The fund uses derivatives (complex instruments) for investment purposes, which may result in the fund being significantly leveraged and may result in large fluctuations in the value of the fund. The fund may hold a large amount of Asset Backed Securities (ABS) (complex instruments) as well as other lower quality debt securities which may impact the liquidity of the fund under certain circumstances. The fund may invest in distressed securities which carry a significant risk of capital loss. Investments in debt instruments which are of lower credit quality may result in large fluctuations in the value of the fund. A lower inflation rate than expected will lead to an underperformance of inflation-linked bonds in comparison to conventional debt instruments.

Fund Strategy

The fund largely consists of euro-denominated investment grade rated inflation-linked bonds. Noneuro denominated debt is hedged, as the fund aims to deliver an above-inflation return in euros. The fund has an allocation to corporate bonds, which are likely to remain supported while offering relatively attractive yields compared to government bonds.

Past performance does not predict future returns. Data points are as at month end.



| Cumulative performance | e* | | | | |
|------------------------|-------|---------|--------|---------|---------|
| in % | YTD | 1 month | 1 year | 3 years | 5 years |
| Fund | 1.15 | -0.12 | -6.31 | 3.48 | -1.91 |
| Benchmark | 1.81 | 0.88 | -3.48 | 10.05 | 7.48 |
| Calendar year performa | nce* | | | | |
| in % | 2018 | 2019 | 2020 | 2021 | 2022 |
| Fund | -3.95 | 6.51 | 1.47 | 2.68 | -9.25 |
| Benchmark | -1.01 | 3.71 | 0.58 | 5.74 | -2.78 |

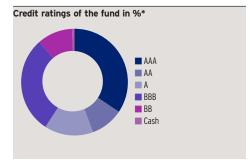
| Standardise | ed rolling | 12 m | nonth i | perfori | mance | * | | | | |
|-------------|------------|-------|---------|---------|-------|-------|-------|-------|-------|-------|
| | 03.13 | 03.14 | 03.15 | 03.16 | 03.17 | 03.18 | 03.19 | 03.20 | 03.21 | 03.22 |
| in % | 03.14 | 03.15 | 03.16 | 03.17 | 03.18 | 03.19 | 03.20 | 03.21 | 03.22 | 03.23 |
| Fund | - | - | - | - | 0.00 | -1.67 | -3.60 | 10.43 | 0.02 | -6.31 |
| Ponchmark | _ | _ | _ | _ | 0.00 | -0.75 | -1 50 | 6 90 | 671 | -2 /0 |

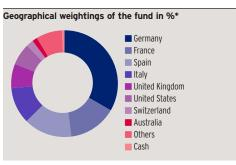
The performance data shown does not take account of the commissions and costs incurred on the issue and redemption of units. Returns may increase or decrease as a result of currency fluctuations. The investment concerns the acquisition of units in a fund and not in a given underlying asset.

Invesco Real Return (EUR) Bond Fund

E-Acc Shares

31 March 2023





| NAV and fees | |
|---|-----|
| Current NAV EUR 15.22 | |
| 12 month price high EUR 16.26 (05/04/202 | 22) |
| 12 month price low EUR 14.54 (21/10/20) | 22) |
| Minimum investment ² EUR 500 | |
| Entry charge Up to 3.00% | |
| Annual management f | ee |
| Ongoing charges ³ 1.20% | |

| Credit ratings* | | |
|----------------------|------|--|
| (average rating: A+) | | |
| | in % | |
| AAA | 34.4 | |
| AA | 10.0 | |
| A | 14.8 | |
| BBB | 29.3 | |
| BB | 10.8 | |
| Cash | 0.8 | |
| | | |

| Duration distribution (average duration: 4.6) in % | * |
|---|------|
| 0-1 year | 2.7 |
| 1-3 years | 9.9 |
| 3-5 years | 58.2 |
| 5-7 years | 4.3 |
| 7-10 years | 16.4 |
| 10-20 years | 8.5 |

| Sector weightings* | | |
|------------------------|------|--|
| | in % | |
| Corporate | 32.4 | |
| Financials | 19.8 | |
| Industrial | 9.2 | |
| Utility | 3.3 | |
| Non-US Govt/Agency | 61.8 | |
| Treasuries | 5.1 | |
| Cash | 0.8 | |
| Yield %* | | |
| Gross Current Yield | 2.08 | |
| Gross Redemption Yield | 2.33 | |

| Geographical weightings* | | |
|--------------------------|------|--|
| | in % | |
| Germany | 33.3 | |
| France | 14.6 | |
| Spain | 14.6 | |
| Italy | 11.1 | |
| United Kingdom | 7.4 | |
| United States | 6.6 | |
| Switzerland | 2.2 | |
| Australia | 1.5 | |
| Others | 7.9 | |
| Cash | 0.8 | |

| Maturity distribution* | | |
|------------------------|------|--|
| in % | | |
| 0-3 years | 9.1 | |
| 3-7 years | 50.9 | |
| 7-10 years | 8.1 | |
| 10-15 years | 15.7 | |
| 15+ years | 16.2 | |
| | | |
| | | |

| in % |
|-------|
| 100.4 |
| -0.4 |
| |

Invesco Real Return (EUR) Bond Fund

E-Acc Shares

31 March 2023

Important Information

¹The Original Fund Launch date relates to the previous fund named: Invesco Euro Inflation-Linked Bond Fund, which was renamed to Invesco Real Return (EUR) Bond Fund on 8 June 2017 and the track record restarted on that date.

²The minimum investment amounts are: EUR 500 / USD 650 / GBP 400 / CHF 650 / SEK 4,500. Please contact us or refer to the most up

to date Prospectus for details of minimum investment amounts in other currencies.

³The Ongoing Charges figure includes the annual management fee and other administrative or operating costs. It is a percentage of the value of your investment per year. This is an estimate based on actual costs over the last year.

This marketing communication is directed at retail clients in the UK. Investors should read the legal documents prior to investing.

Where individuals or the business have expressed opinions, they are based on current market conditions, they may differ from those of other investment professionals and are subject to change without notice. This marketing communication is not an invitation to subscribe for shares in the fund and is by way of information only, it should not be considered financial advice. Persons interested in acquiring the fund should inform themselves as to (i) the legal requirements in the countries of their nationality, residence, ordinary residence or domicile; (ii) any foreign exchange controls and (iii) any relevant tax consequences. This does not constitute an offer or solicitation by anyone in any jurisdiction in which such an offer is not authorised or to any person to whom it is unlawful to make such an offer or solicitation. As with all investments, there are associated risks. This document is by way of information only. Asset management services are provided by Invesco in accordance with appropriate local legislation and regulations. The fund is available only in jurisdictions where its promotion and sale is permitted. Not all share classes of this fund may be available for public sale in all jurisdictions and not all share classes are the same nor do they necessarily suit every investor. Fee structure and minimum investment levels may vary dependent on share class chosen. Please check the most recent version of the fund prospectus in relation to the criteria for the individual share classes and contact your local Invesco office for full details of the fund registration status in your jurisdiction. This is marketing material and not intended as a recommendation to buy or sell any particular asset class, security or strategy. Regulatory requirements that require impartiality of investment/investment strategy recommendations are therefore not applicable nor are any prohibitions to trade before publication. The yields shown are expressed as a % per annum of the current NAV of the fund. They are an estimate for the next 12 months, assuming that the fund's portfolio remains unchanged and there are no defaults or deferrals of coupon payments or capital repayments. Cash income is estimated coupons from bonds. The gross current yield is an indication of the expected cash income over the next 12 months. The estimated gross redemption yield is a longer-term picture indicating expected annual total return. This means that in addition to expected cash income, it includes the amortised annual value of unrealised capital gains or losses of bond holdings currently held by the fund, calculated with reference to their current market price and expected redemption value made upon maturity of the bonds. Neither of the yields is guaranteed. Nor do they reflect the fund charges or the entry charge of the fund. Investors may be subject to tax on distributions. For more information on our funds and the relevant risks, please refer to the share classspecific Key Investor Information Documents, the Annual or Interim Reports, the Prospectus, and constituent documents, available from www.invesco.eu. A summary of investor rights is available in English from www.invescomanagementcompany.lu. The management company may terminate marketing arrangements. Please be advised that the information provided in this document is referring to the E-Acc Shares exclusively. The Invesco Real Return (EUR) Bond Fund is domiciled in Luxembourg.

© 2023 Morningstar. All rights reserved. The information contained herein: (1) is proprietary to Morningstar and/or its content providers; (2) may not be copied or distributed; and (3) is not warranted to be accurate, complete or timely. Neither Morningstar nor its content providers are responsible for any damages or losses arising from any use of this information.

Additional information for the UK: Issued by Invesco Management S.A., President Building, 37A Avenue JF Kennedy, L-1855 Luxembourg, regulated by the Commission de Surveillance du Secteur Financier, Luxembourg.

Invesco Real Return (EUR) Bond Fund

E-Acc Shares

31 March 2023

SFDR (Sustainable Finance Disclosure Regulation)

The Fund complies with Article 8 with respect to the EU's Sustainable Finance Disclosure Regulation*. As such, the fund promotes, among other characteristics, environmental or social characteristics or a combination of those characteristics. In addition, the companies in which the fund invests follow good governance practices. *Regulation (EU) 2019/2088 on sustainability - related disclosures in the financial services sector.

Exclusion Framework

The Fund embeds an exclusionary framework to specific activities based on UN Global Compact, severe governmental sanctions, revenue thresholds for certain activities linked to environmental and/or social criteria, as well as ensuring that companies follow good governance practices. The list of activities and their thresholds are listed below:

| UN Global Compact | - Non-Compliant |
|--------------------------|---|
| Country sanctions | - Sanctioned investments are prohibited* |
| Controversial weapons | - 0% of revenue including companies involved in the manufacture of nuclear warheads or whole nuclear missiles outside of the Non-Proliferation Treaty (NPT) |
| Coal | - Thermal Coal extraction: >=5% of revenue - Thermal Coal Power Generation: >=10% of revenue |
| Unconventional oil & gas | - >= 5% of revenue on each of the following: Artic oil & gas exploration; Oil sands extraction; Shale energy extraction; |
| Tobacco | - Tobacco Products production: >=5% of revenue - Tobacco related products and services: >=5% of revenue |
| Others | - Recreational cannabis: >=5% of revenue |
| Good governance | - Ensure that companies follow good governance practices in the areas of sound management structures, employee relations, remuneration and tax compliance |
| Military Contracting | - Military Contracting Overall >=10% - Small Arms Overall >=0% |

*At Invesco we continuously monitor any applicable sanctions, including those imposed by the UN/US/EU and UK. These sanctions may preclude investments in the securities of various governments/regimes/entities and as such will be included in our compliance guidelines and workflows (designed to ensure compliance with such sanctions). The wording of international sanctions is something that we pay particular attention to as there are occasions where sanctions can exist in limited form, for example allowing investments in the secondary market. In addition to sanctions targeting entire countries, there are other thematic regimes, which may focus for example on human rights, cyber attacks, terrorist financing and corruption, which may apply to both individuals and/or entities/corporations.

Any investment decision should take into account all the characteristics of the fund as described in the legal documents. For sustainability related aspects, please refer to: https://www.invescomanagementcompany.lu/lux-manco/literature.

At Invesco we have looked to put in place minimum safeguards across multiple sub-funds of Invesco Funds (as listed above) to allow them to meet Article 8 requirements of the SFDR Regulation as of 2 November 2021. To be classified as a so-called Article 8 product, the sub-funds need to promote, among other things, environmental and/or social characteristics while also ensuring that investee companies follow good governance practices. In order to meet such requirements, it was determined that we would look to exclude certain activities based on certain thresholds, which may be updated from time to time. For further details please refer to the website of the management company at https://www.invescomanagementcompany.lu.

As noted above this is a proprietary framework developed by Invesco in line with Article 8 requirements of the Regulation (EU) 2019/2088 on sustainability. The framework is developed, maintained and monitored by Invesco. In order to assess companies against the noted criteria, Invesco uses a combination of Sustainalytics and ISS (Institutional Shareholder Services) to assess compliance, however, this can be supplemented with other service providers where appropriate. While there is a broad coverage across the various systems, there is no one system that has complete coverage of the entire investment universe. As a result, investment teams will be responsible for conducting an assessment of companies for which data is not available, under the appropriate supervision and oversight of our investment compliance and ESG teams.

Invesco's Commitment to ESG

Invesco has an investment-led ESG approach. We provide a comprehensive range of ESG-focused capabilities that enable clients to express their values through investing. We also integrate financially material ESG considerations across our investment platform, taking into account critical factors that help us deliver strong outcomes to clients.